

Recent developments in Crocus

M. Lafaysse, M. Dumont, V. Vionnet, S. Morin and many many others

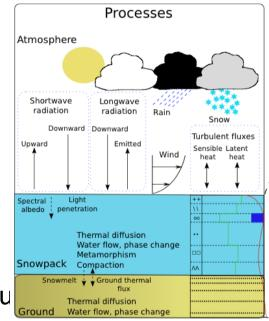
SURFEX/ISBA-Crocus

 Embedded in SURFEX (surface scheme) and permanently coupled with soil model ISBA-DIF (Vionnet et al., 2012)

✓ Open source code, available via git repository

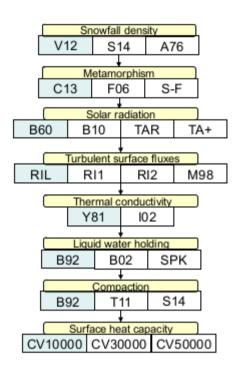
Support and informations through opensource.u creating an account)

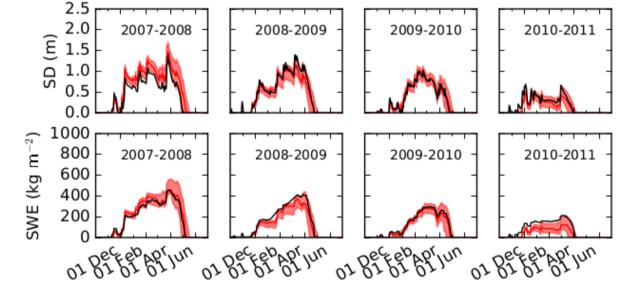
✓ crocus@meteo.fr





Multiphysics ensemble ESCROC (Lafaysse et al., TC, 2017)



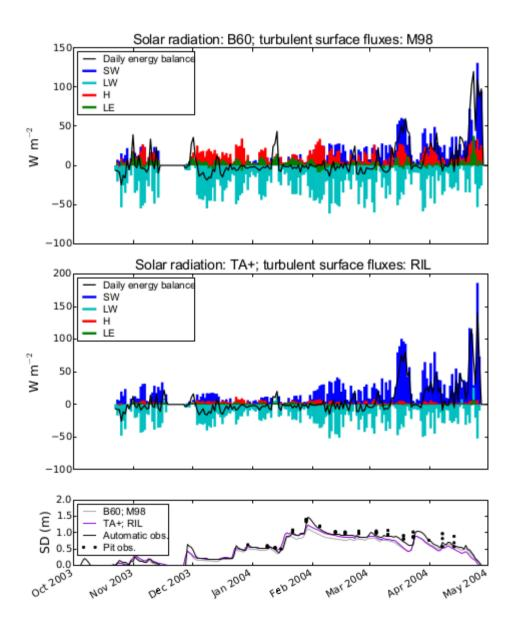


Several parameterizations and parameters values for each process

35 «optimal » members Underdispersive



Multiphysics ensemble ESCROC (Lafaysse et al., TC, 2017)

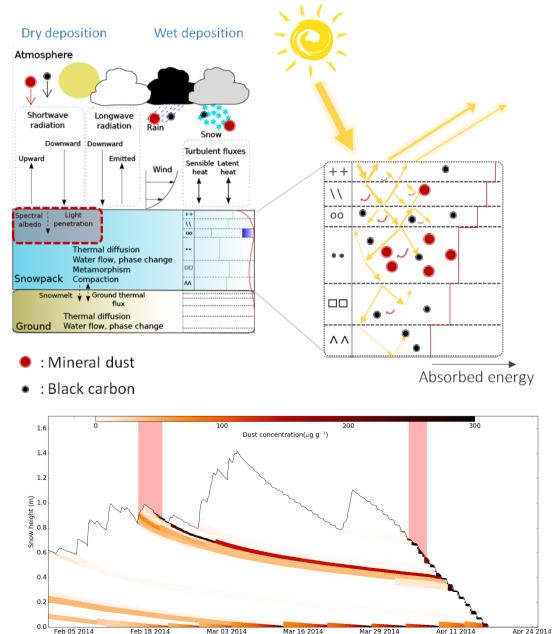


High equifinality

No single « best » model



Light absorbing impurities in snow (Tuzet et al., TC, 2017)



Date

Impurity content as a prognostic variables

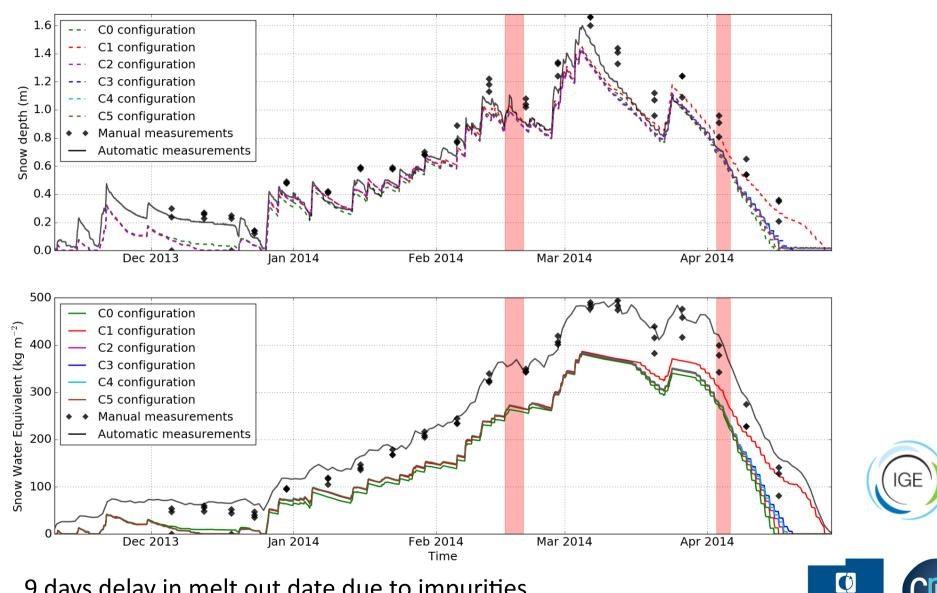
Number and type defined by users (need density and refraction index for each impurity type) \rightarrow rayleight scatterers

Forcing via wet and dry deposition fluxes (MOCAGE, ALADIN ...)

Handles deposition, fate (concentration enhancement through compaction, liquid water entrainment etc.), impact (using the TARTES radiative transfer code)



Light absorbing impurities in snow (Tuzet et al., TC, 2017)



9 days delay in melt out date due to impurities

No significance change in performance compared to the original version

CNRM UMR 3589

ΜΕΤΕΟ

FRANCE


Water percolation (D'Amboise et al., GMD, 2017)

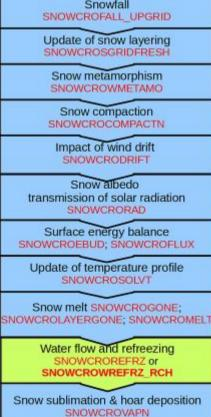
(2)

Richards equation

$$\frac{\partial\theta}{\partial t} = \frac{\partial}{\partial z} \left(K(\theta) \cdot \frac{\partial H}{\partial z} \right) \tag{1}$$

 $K(\theta)$ is the hydraulic conductivity which is a function of the volumetric water content (θ) , and t and z denote time and depth (positive downward). H is the hydraulic head, which is the sum of the pressure head (h) and the elevation (z), which is negative because z is positive downward (Eq. 2).





Numerical stability issues Quite a tricky problem to solve within Crocus/SNOWPACK framework (see Wever et al.)

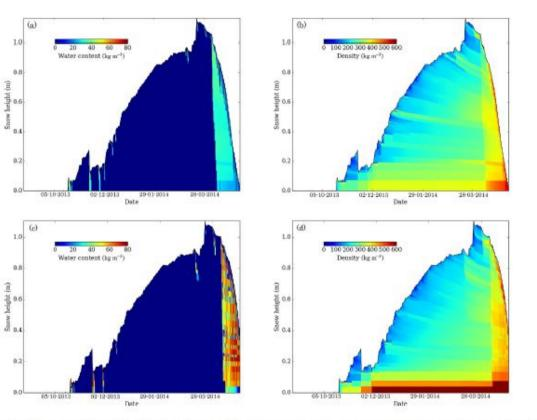
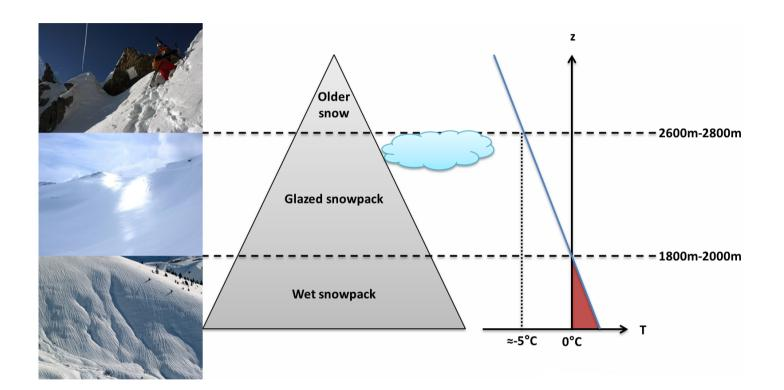
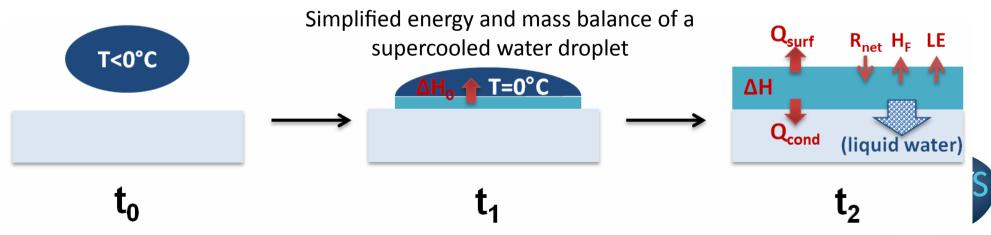


Figure 6. Crocus output from Filefjell, Norway, in which the top plots use the bucket routine and the bottom plots use the Richards routine. Panels (a, c) show distribution of liquid water, and (b, d) show the density distribution. $T_{crocus} = 900 \text{ s}$ (15 min) was the time step duration.



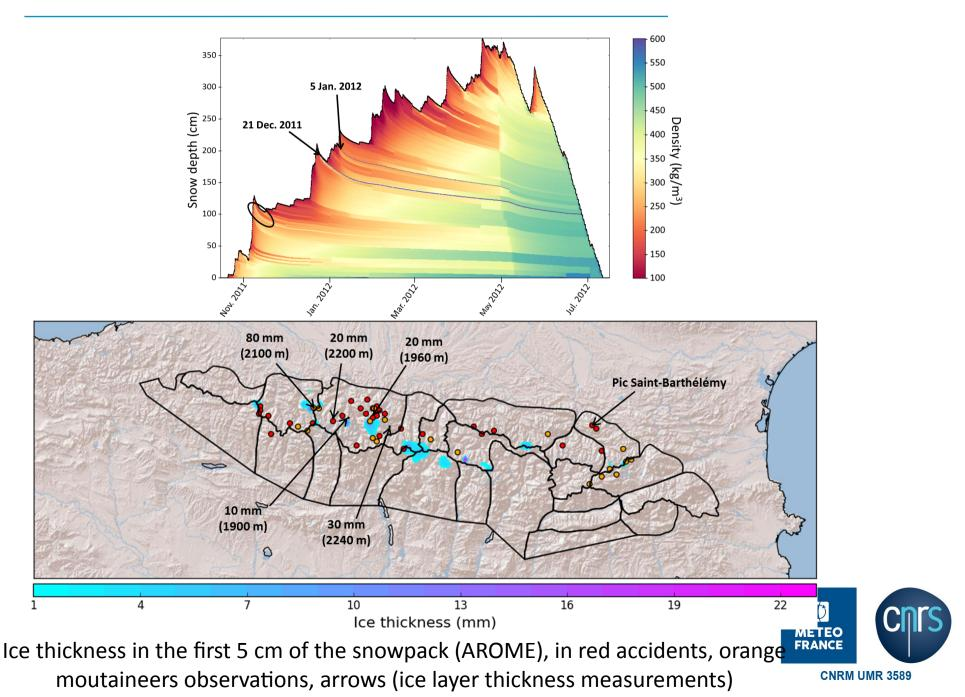
Ice layer formation due to freezing precipitation (Quéno et al., CRST, 2017, in revision)



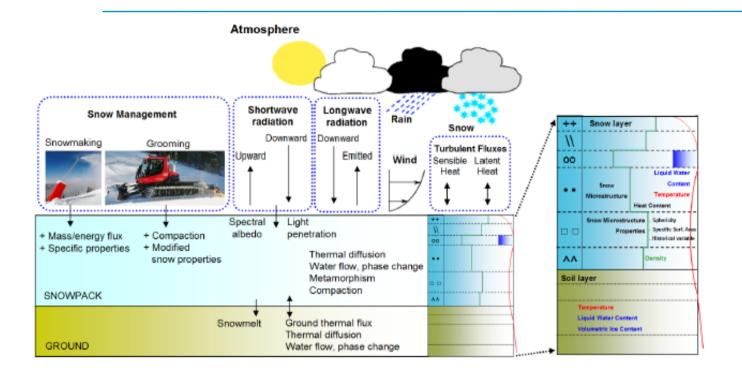


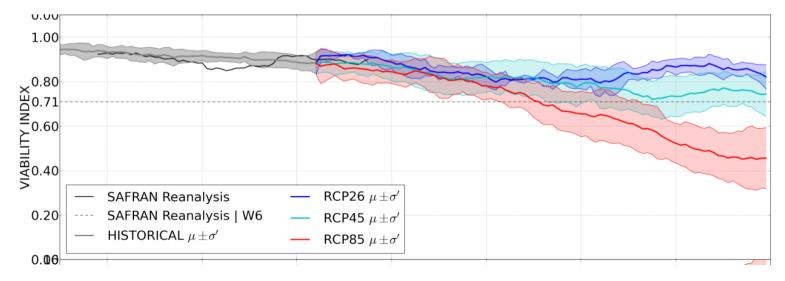
CNRM UMR 3589

Ice layer formation due to freezing precipitation (Quéno et al., CRST, 2017, in revision)



Crocus RESORT (Spandre et al., CRST, 2016)









Resort-level viability using adjusted climate scenarios, Spandre et al., in prep

Water isotopes (Touzeau et al., submitted to GMDD)

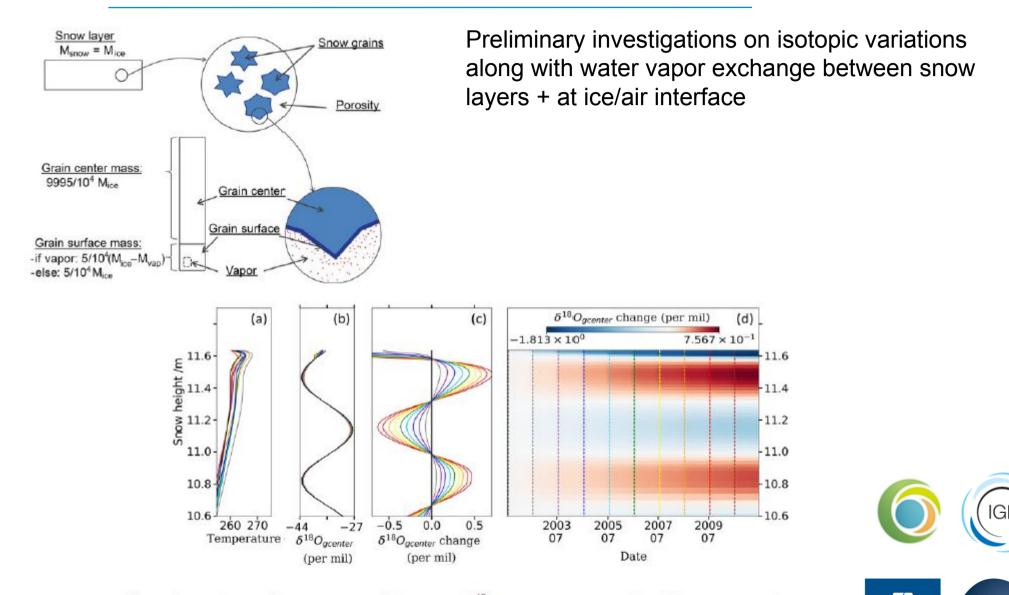
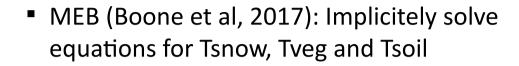
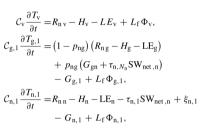


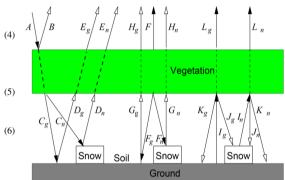
Figure 3. Simulation of the attenuation of the seasonal $\delta^{18}O_{gcenter}$ variation caused by diffusion in vapor phase over 10 years (with temperature evolution, original signal with mean value of -35.5 ‰ and amplitude of 16 ‰). (a) Vertical temperature profile for each summer; (b) $\delta^{18}O_{gcenter}$ profile for each summer; (c) Deviation of the $\delta^{18}O_{gcenter}$ relative to the original profile, for each summer; (d) Evolution of the deviation to the original profile of $\delta^{18}O_{gcenter}$.

CORM UMR 3589

Multi-energy balance

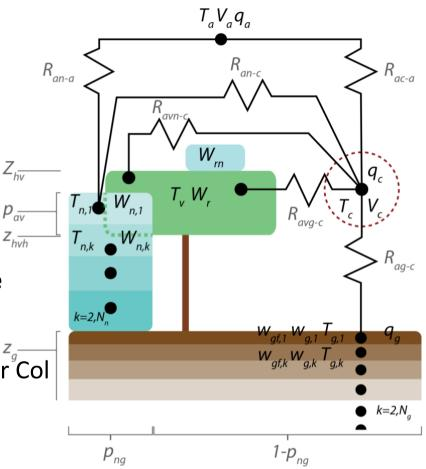






Energy fluxes and Ts constrain the snow scheme

Possibility to add a litter layer (might be useful for Col de Porte meadow)





Multi-energy balance

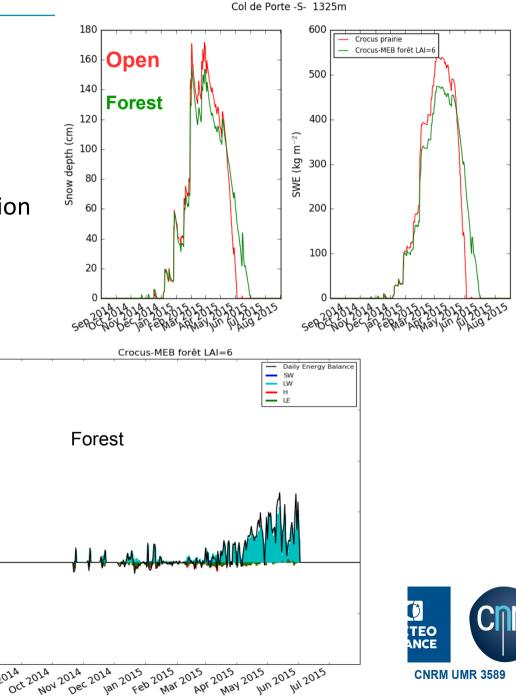
MEB-Crocus coupling done

Test on Col de Porte forest

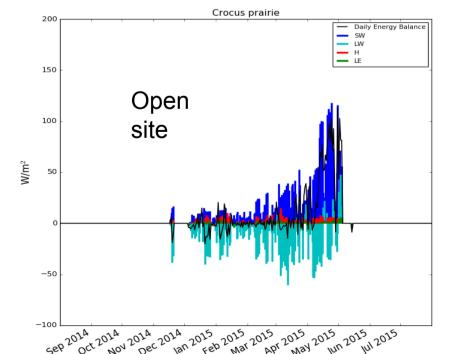
- Strong modification of the EB
- Possible underestimation of interception

2p2014

In progress (SNOUF project)



CNRM UMR 3589



Wind-drift (Vionnet et al., submitted to CRST)

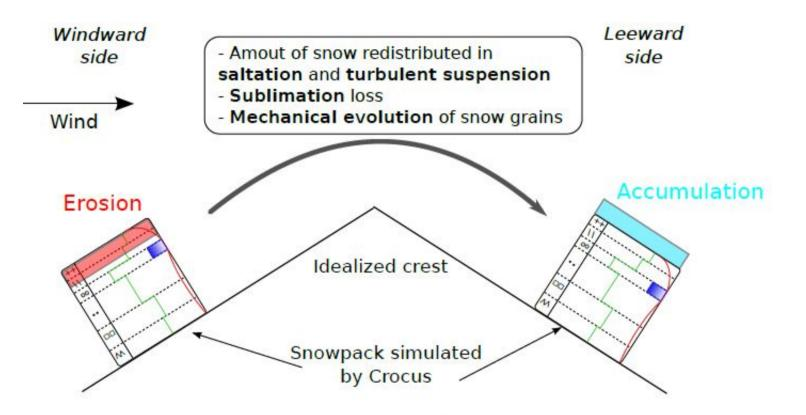
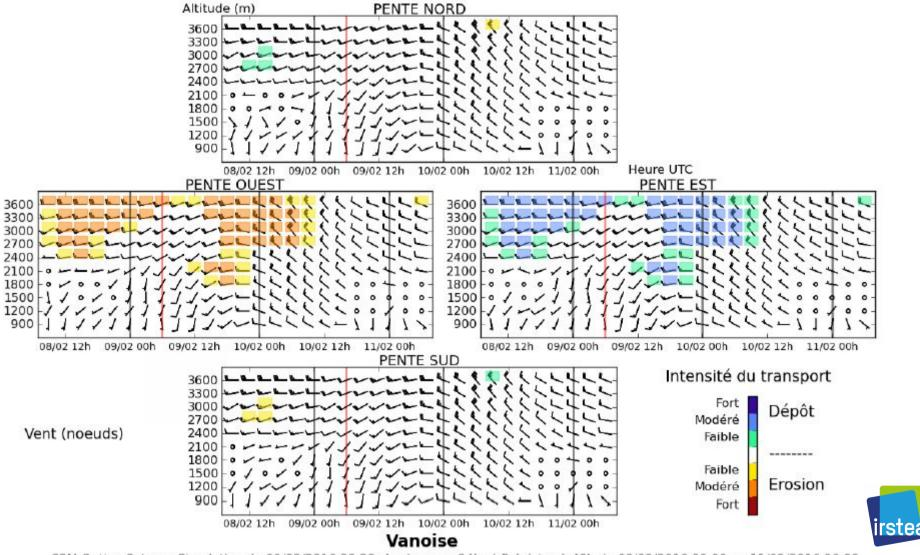


Figure 1: Sytron conceptual scheme





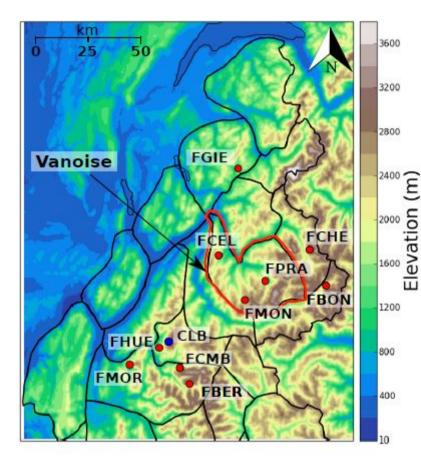
Wind-drift (Vionnet et al., submitted to CRST)



S2M Option Sytron - Simulation du 09/02/2016 08:20; Analyse sur 24h et Prévision à 48h du 08/02/2016 09:00 au 11/02/2016 06:00



Wind-drift (Vionnet et al., submitted to CRST)



Evaluation using 10 FlowCapt and 1 SnowParticleCounter (CLB)

Testing of various model configs for wind effects on snow microstructure

